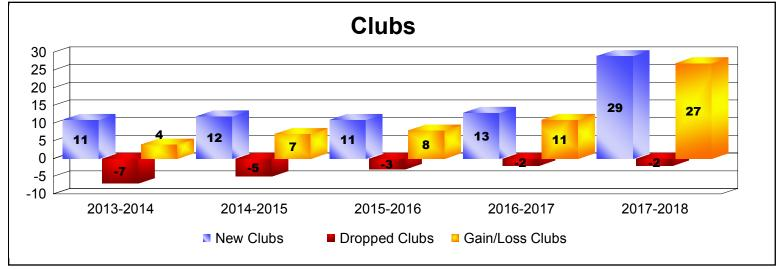
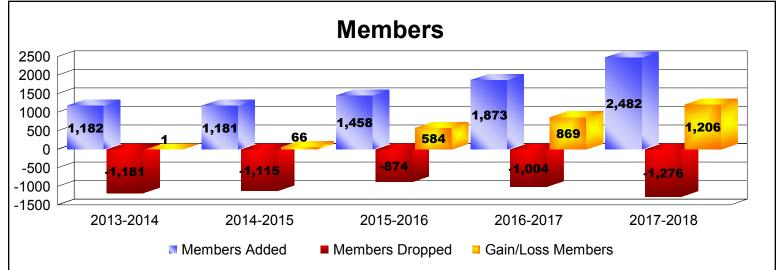
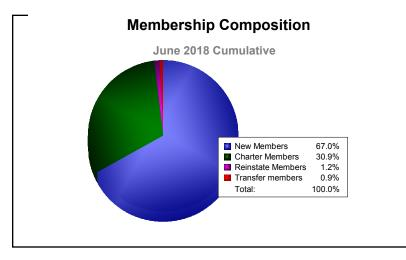
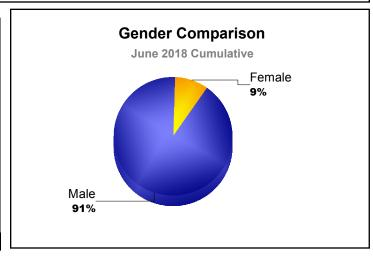
District 324A2 As of June 2018 Cumulative

Year	New Clubs	Dropped Clubs	Gain/ Loss Clubs	New Members	Charter Members	Reinstate Members	Transfer Members	Total Member Added	Total Members Dropped	Gain/ Loss Members
2013-2014	11	-7	4	704	386	87	5	1182	-1181	1
2014-2015	12	-5	7	693	408	45	35	1181	-1115	66
2015-2016	11	-3	8	1081	320	33	24	1458	-874	584
2016-2017	13	-2	11	1257	550	50	16	1873	-1004	869
2017-2018	29	-2	27	1663	768	29	22	2482	-1276	1206
Average	15	-4	11	1080	486	49	20	1635	-1090	545









MBR0065 Page 1 of 1 8/27/2018 9:23:32AM